

- COTTON
- COCUDAKL
- KAPAS

Kedia Stock & Commodities Research Pvt. Ltd.





#### **Cotton Complex**

| Commodity   | Expiry    | Open     | High     | Low      | Close    | % Change |
|-------------|-----------|----------|----------|----------|----------|----------|
| COTTONCANDY | 30-Sep-24 | 58900.00 | 58950.00 | 58200.00 | 58670.00 | 0.17     |
| COCUDAKL    | 20-Dec-24 | 3,040.00 | 3,074.00 | 3,026.00 | 3,056.00 | 0.66     |
| COCUDAKL    | 20-Jan-25 | 2,980.00 | 3,010.00 | 2,979.00 | 3,001.00 | 0.47     |
|             |           | <u>\</u> |          |          |          |          |
| KAPAS       | 30-Apr-25 | 1,626.00 | 1,635.00 | 1,626.00 | 1,631.00 | 0.65     |

#### **International Rates**


| Commodity       | Price    | Open     | High     | Low      | % Chg |
|-----------------|----------|----------|----------|----------|-------|
| US COTTON       | 72.33    | 72.46    | 72.49    | 72.01    | 0.21  |
| ZCE COTTON      | 13350.00 | 13365.00 | 13445.00 | 13035.00 | 0.07  |
| ZCE COTTON YARN | 19190.00 | 19190.00 | 19190.00 | 19190.00 | 0.00  |
| USDINR          | 83.93    | 83.93    | 83.74    | 83.81    | -0.14 |


Cotton prices edged up by 0.17% to settle at 58,670 as the USDA lowered India's cotton production forecast for the 2024-25 season to 30.72 million bales due to crop damage from excessive rains and pest issues. Acreage in cotton for the current kharif season is also down by around 9%, with 110.49 lakh hectares compared to 121.24 lakh hectares last year. Despite these challenges, raw cotton arrivals have begun in Punjab's mandis, offering some support to prices. Cotton exports for the 2023-24 season, ending in September, are projected to rise significantly, with an estimated 28 lakh bales exported, largely driven by demand from Bangladesh and Vietnam. This marks a substantial increase from the 15.50 lakh bales exported in the previous year. On the other hand, cotton imports have risen to 16.40 lakh bales, up from 12.50 lakh bales last year. The Cotton Association of India (CAI) estimates closing stocks as of September 30, 2024, at 23.32 lakh bales, down from 28.90 lakh bales a year ago, while consumption is expected to reach 317 lakh bales. Globally, the U.S. cotton balance sheet for 2024/25 shows lower production, exports, and ending stocks, with U.S. production forecasted at 14.5 million bales, down 600,000 bales from August. World cotton production is reduced by 1.2 million bales, as declines in the U.S., India, and Pakistan offset gains in China. Technically, the market is seeing short covering, with open interest down by 3.42%. Cotton prices are finding support at 58,270, with a potential test of 57,860. Resistance is likely at 59,020, with a move above potentially testing 59,360.

Disclaimer: http://bit.ly/2ziDavw

kediaadvisory.com











# **Spot Rates**

| Commodity    | Location | Price     | % Chg |
|--------------|----------|-----------|-------|
| 29 mm Cotton | राजकोट   | 28,719.90 | -0.06 |
| 29 mm Cotton | कादी     | 28,851.25 | 0.84  |

## **Open Interest Snapshot**

| Commodity   | Expiry    | % Change | % Oi Change | Oi Status      |
|-------------|-----------|----------|-------------|----------------|
| COTTONCANDY | 30-Sep-24 | 0.17     | -3.42       | Short Covering |

#### **Technical Chart**



## BUY COTTONCANDY SEP @ 58000 SL 57600 TGT 58500-58800. MCX

# **Trading Levels**

| Commodity   | Expiry    | Close    | R2       | R1       | PP       | \$1      | \$2      |
|-------------|-----------|----------|----------|----------|----------|----------|----------|
| COTTONCANDY | 30-Sep-24 | 58670.00 | 59360.00 | 59020.00 | 58610.00 | 58270.00 | 57860.00 |

Disclaimer: http://bit.ly/2ziDavw

@kediaadvisory











### **Spot Rates**

| Commodity           | Location | Price    | % Chg |
|---------------------|----------|----------|-------|
| Cotton Seed Oilcake | आकोला    | 3,491.70 | -0.2  |
| Cotton Seed Oilcake | कादी     | 3,400.70 | 0.4   |

### **Open Interest Snapshot**

| Commodity | Expiry    | % Change | % Oi Change | Oi Status    |
|-----------|-----------|----------|-------------|--------------|
| COCUDAKL  | 20-Dec-24 | 0.66     | 7.79        | Fresh Buying |
| COCUDAKL  | 20-Jan-25 | 0.47     | 3.28        | Fresh Buying |

### **Technical Chart**



# SELL COCUDAKL DEC @ 3060 SL 3120 TGT 3000-2960. NCDEX

# **Trading Levels**

| Commodity | Expiry    | Close    | R2      | R1      | PP      | \$1     | \$2     |
|-----------|-----------|----------|---------|---------|---------|---------|---------|
| COCUDAKL  | 20-Dec-24 | 3,056.00 | 3100.00 | 3052.00 | 3052.00 | 3030.00 | 3004.00 |
| COCUDAKL  | 20-Jan-25 | 3,001.00 | 3028.00 | 2997.00 | 2997.00 | 2984.00 | 2966.00 |

Disclaimer: http://bit.ly/2ziDavw













## **Spot Rates**

| Commodity | Location | Price    | % Chg |
|-----------|----------|----------|-------|
| Kapas     | राजकोट   | 1,620.35 | -0.39 |
| Kapas     | कादी     | 1,637.85 | 1.28  |

### **Open Interest Snapshot**

| Commodity | Expiry    | % Change | % Oi Change | Oi Status    |
|-----------|-----------|----------|-------------|--------------|
| KAPAS     | 30-Apr-25 | 0.65     | 1.90        | Fresh Buying |

### **Technical Chart**



## SELL KAPAS APR @ 1640 SL 1655 TGT 1620-1610. NCDEX

## **Trading Levels**

| Commodity | Expiry    | Close    | R2      | R1      | PP      | <b>S</b> 1 | S2      |
|-----------|-----------|----------|---------|---------|---------|------------|---------|
| KAPAS     | 30-Apr-25 | 1,631.00 | 1640.00 | 1636.00 | 1631.00 | 1627.00    | 1622.00 |

Disclaimer: http://bit.ly/2ziDavw

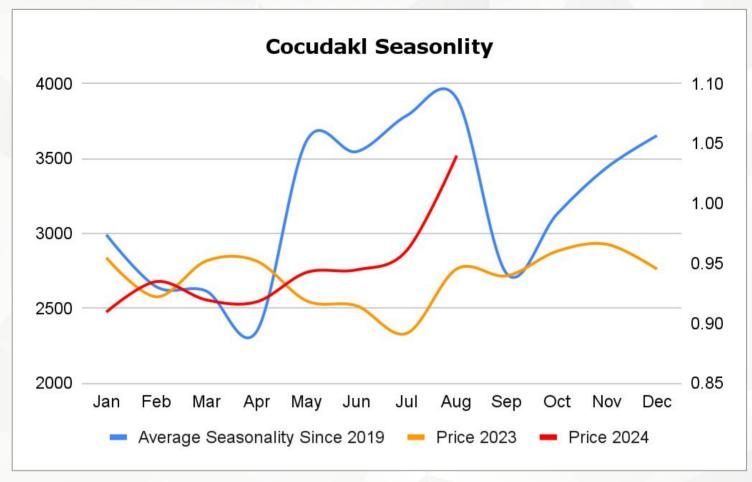


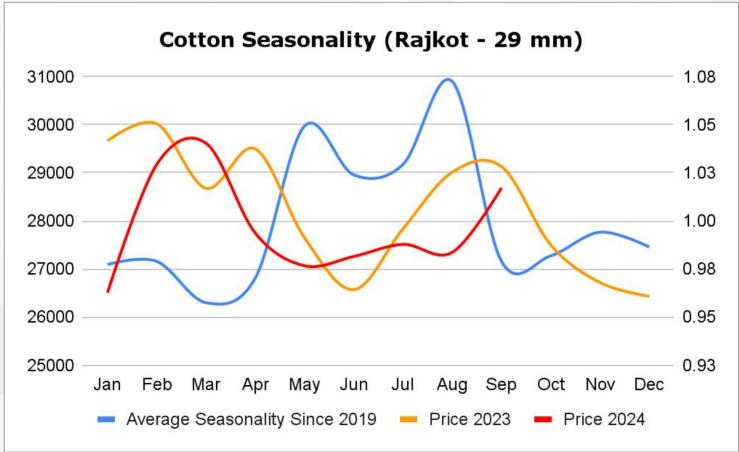














Disclaimer: http://bit.ly/2ziDavw











This Report is prepared and distributed by Kedia Stocks & Commodities Research Pvt Ltd. Our SEBI REGISTRATION NUMBER - INH000006156. for information purposes only. The recommendations, if any, made herein are expressions of views and/or opinions and should not be deemed or construed to be neither advice for the purpose of purchase or sale through KSCRPL nor any solicitation or offering of any investment /trading opportunity. These information/opinions/ views are not meant to serve as a professional investment guide for the readers. No action is solicited based upon the information provided herein. Recipients of this Report should rely on information/data arising out of their own investigations. Readers are advised to seek independent professional advice and arrive at an informed trading/investment decision before executing any trades or making any investments. This Report has been prepared on the basis of publicly available information, internally developed data and other sources believed by KSCRPL to be reliable. KSCRPL or its directors, employees, affiliates or representatives do not assume any responsibility for or warrant the accuracy, completeness, adequacy and reliability of such information/opinions/ views. While due care has been taken to ensure that the disclosures and opinions given are fair and reasonable, none of the directors, employees, affiliates or representatives of KSCRPL shall be liable for any direct, indirect, special, incidental, consequential, punitive or exemplary damages, including lost profits arising in any way whatsoever from the information/opinions/views contained in this Report. The possession, circulation and/or distribution of this Report may be restricted or regulated in certain jurisdictions by appropriate laws. No action has been or will be taken by KSCRPL in any jurisdiction (other than India), where any action for such purpose (s) is required. Accordingly, this Report shall not be possessed, circulated and/ or distributed in any such country or jurisdiction unless such action is in compliance with all applicable laws and regulations of such country or jurisdiction. KSCRPL requires such a recipient to inform himself about and to observe any restrictions at his own expense, without any liability to KSCRPL. Any dispute arising out of this Report shall be subject to the exclusive jurisdiction of the Courts in India.



# **KEDIA STOCKS & COMMODITIES RESEARCH PVT LTD**

Mumbai, India

SEBI REGISTRATION NUMBER - INHO00006156

For more details, please contact: +91 93234 06035 / 96195 51022

Email: info@kediaadvisory.com

Regd.Off.: 1, 2, 3 & 4, 1st Floor, Tulip Bldg, Flower Valley Complex, Khadakpada Circle, Kalyan-(W), Mumbai-421301